

# Stereocontrol in a Combined Allylic Azide Rearrangement and Intramolecular Schmidt Reaction

Ruzhang Liu,<sup>†</sup> Osvaldo Gutierrez,<sup>‡</sup> Dean J. Tantillo,<sup>‡</sup> and Jeffrey Aubé<sup>\*,†</sup>

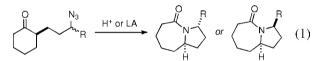
<sup>†</sup>Department of Medicinal Chemistry, Delbert M. Shankel Structural Biology Center, University of Kansas, 2034 Becker Drive, Lawrence, Kansas 66045, United States

<sup>‡</sup>Department of Chemistry, University of California, Davis, California 95616, United States

**Supporting Information** 

**ABSTRACT:** Pre-equilibration of an interconverting set of isomeric allylic azides is coupled with an intramolecular Schmidt reaction to afford substituted lactams stereoselectively. The effect of substitution and a preliminary mechanistic study are reported. The synthetic potential of this method is demonstrated in the context of an enantioselective synthesis of an advanced intermediate leading toward pinnaic acid.

T he intramolecular Schmidt reaction of alkyl azides, as exemplified in eq 1, is a useful means of converting 3-azidopropyl



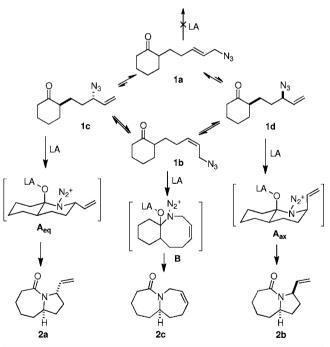
ketones into fused lactams.<sup>1</sup> Although most applications of this reaction in total synthesis have R = H as defined in eq 1, the general issue of how to establish the relative stereochemistry between an azide-bearing stereocenter and the rest of the molecule arises more frequently in complex synthetic projects.<sup>2</sup> One approach is to establish fully the relevant stereochemistry of the ketone reactant, since the ring-expansion step occurs with retention of configuration.<sup>1b</sup> However, this is often impractical or awkward, and we have sought alternative ways to couple the stereochemistry of the  $\alpha$ -azido stereocenter with that adjacent to the ketone. In this paper, we present a strategy for accomplishing this goal using the kinetically controlled reaction of a rapidly equilibrating mixture of allylic azides and describe an application of this approach in alkaloid synthesis. In addition, through a combination of experiments and density functional theory (DFT) calculations, we have uncovered previously unknown details about the stereochemical course of the intramolecular Schmidt reaction of cyclohexanone-containing substrates.

The rearrangement of allylic azides, which is facile at room temperature, was first discovered by Winstein and co-workers in 1960<sup>3</sup> and has since become well-known.<sup>4</sup> Previous researchers have sought to carry out selective reactions from one allylic azide of a rapidly equilibrating pair by freezing out the rearrangement at low temperature,<sup>4a</sup> by taking advantage of significant stereo-chemical differences between potential substrates,<sup>4d,e</sup> or by rigging the substrates so that only one isomeric azide or double

bond can take part in a downstream intramolecular reaction.<sup>4g</sup> Recently, Craig and co-workers reported the dependence of the product stereochemistry on the relative and interconverting configurations of a bystander azide adjacent to a reactive olefin participating in a Claisen rearrangement.<sup>5</sup> However, we are unaware of other examples where the Winstein rearrangement is used to control the stereochemistry of an emerging C–N bond.

It occurred to us that it might be possible to engage a mixture of allylic azides 1a-d in an intramolecular Schmidt reaction to form 2a selectively (Scheme 1). Our proposal was based on the

# Scheme 1



following reasoning: (1) 1a-d would equilibrate faster than the Schmidt reaction would occur; (2) formation of lactams would be kinetically controlled via the preferential formation of the intermediates  $A_{eq}$  and  $A_{ax}$  (both arising from equatorial attack of the azide onto the ketone<sup>6</sup>); (3) trans alkene 1a would be

Received: January 12, 2012 Published: April 10, 2012 unreactive, and the cis isomer **1b** would be nearly so;<sup>7</sup> and (4) the stereochemical outcome of the reaction would reflect the relative stabilities of  $A_{eq}$  and  $A_{ax}$ , favoring compound **2a** by a ratio that would roughly reflect the *A* value of a vinyl group (1.49–1.68 kcal/mol<sup>8</sup>), or ca. 93:7 dr. The practical value of this procedure would lie in the ability to introduce the azide by displacement of a terminal leaving group prior to the ring-expansion reaction without having to preset the ultimately reacting secondary center.

When compound 3 was subjected to Lewis acid (LA) treatment, an 83% yield of 4 was obtained, verifying that an allylic azide can be a suitable partner for the intramolecular Schmidt reaction (Table 1, entry 1). In this case, allylic rearrangement is redundant, and only a single racemic product is possible. Azide 5 (prepared from 2,2-dimethyl-1-phenylhex-5en-1-one via cross-metathesis with allyl bromide and subsequent azide displacement<sup>9</sup>) rapidly reached a steady-state equilibrium of azides once formed, favoring the trans alkene 5a but containing a significant amount of rearranged isomer c bearing a secondary azide (see Scheme 1 for the structures of isomer types a-d). Subjecting this mixture to the established conditions for the azido-Schmidt reaction led to lactam 6, which resulted from selective reaction of the internal azide. In this case, the overall yield of lactam exceeded the percentage of 5c in the starting azide, indicating that 1,3-allylic transposition effectively competed with the Schmidt step. Having established this, we similarly prepared a mixture of azides 1a-d and subjected it to the azido-Schmidt conditions. Although the reaction proceeded well, a nearly equimolar mixture of stereoisomeric lactams was obtained (entry 3), suggesting that the stereochemical hypothesis presented in Scheme 1 is, minimally, incomplete.

Some insight into this process was obtained by making and reacting conformationally biased azide sets 7a and 9a (Table 1, entries 4 and 5). The former afforded product in a slightly higher ratio than did 1a, but the reaction of axial-side-chaincontaining 9a led to a much higher ratio of products in favor of compound 10a. The most significant difference in this case is that the azide in the latter is obligated to react from only a single face, rendering the ratio dependent on a competition between transition structures containing equatorial versus axial vinyl substituents as originally proposed (Figure 1). As depicted for the reactive isomers of compounds 1, each isomeric allylic azide can react in principle by equatorial or axial attack. Equatorial attack is favored for the intramolecular additions of azides attached to the ketone substrate via oxonium ions (forming a spirocyclic intermediate<sup>6</sup>), which is why we initially proposed an equatorial trajectory for the addition of azide to ketone here. However, the low to modest stereoselectivities observed for 1, 7, and 15 suggest that an axial approach that also displays the vinyl group in an equatorial orientation (i.e., D in Figure 1a) might be competitive. On the other hand, constraining the azide-bearing side chain into a pseudoaxial orientation (as in compounds 9) limits the molecule to a single mode of axial azide attack onto the carbonyl. In this instance, the selectivity should be solely controlled by the expected preference for an equatorial vinyl group adjacent to the lactam nitrogen atom (Figure 1b). DFT calculations carried out on transition states emanating from intermediates A-D (Figure 1a) support this view, suggesting that 2a and 2b primarily arise from intermediates A and D, respectively.11 These experiments provide the first evidence that intramolecular Schmidt reactions of cyclohexanonecontaining substrates can occur via competitive equatorial or axial azide addition.



e 1. Intramolecular Schmidt Reactions of Allylic Azi			
entry	allylic azide, isomer <b>a</b> ( <b>a:b:c:d</b> isomer ratio <sup>b</sup> )	major product (isomer <b>a</b> depicted)	yield (%) ( <b>a:b</b> ratio) <sup>b</sup>
1	0 ↓ ↓ ↓ N <sub>3</sub> <b>3</b> (−)		83
2	$Ph$ $Sa$ $(51:13:36^{\circ})$	$rac{1}{6}$	54
3	0 <b>1a</b> (62:8:15:15)	H H 2a	68 (1.2:1)
4	o U t-Bu 7a	t-Bu H 8a	68 (3:1)
5	(67:7:13:13) $h = \frac{1}{2}$ $h = \frac$	t-Bu H 10a	63 (25:1 <sup>d</sup> )
6	0 11a (67:9:12:12)	0 N H 12a	57 (>20:1)
7	13a (63:7:15:15)	N H H H H	54 (9:1)
8	15a (90:8:1:1)		50 <sup>e</sup> (1.6:1)
9	$\frac{17a}{(94:5:0.5:0.5)}$		47 <sup>e</sup> (7:1)
10	$ \begin{array}{c}                                     $	0 1 1 1 1 1 1 1 1 1 1 1 1 1 1 1 1 1 1 1	63 <sup>f,g</sup> (>20:1)
11	<b>21a</b> (63:7:15:15)	$\bigcup_{H}^{0} \bigvee_{H}^{n}$	65 <sup>f</sup> (15:1)

<sup>*a*</sup>Conditions: 1.5 equiv of SnCl<sub>4</sub>, CH<sub>2</sub>Cl<sub>2</sub>, reflux. <sup>*b*</sup>Ratio determined by NMR analysis of the purified allylic azides and crude reaction mixtures of lactams; see Scheme 1 for structures **a**–**d**. <sup>*c*</sup>In this case, the secondary azides are enantiomers and lead to a single racemic product. <sup>*d*</sup>A ca. 2% yield of a third lactam, assigned as a bridged isomer, <sup>10</sup> was also observed. <sup>*e*</sup>Conditions: 1.5 equiv of SnCl<sub>4</sub>, ClCH<sub>2</sub>CH<sub>2</sub>Cl, reflux. <sup>*f*</sup>Conditions: 1.5 equiv of TiCl<sub>4</sub>, ClCH<sub>2</sub>CH<sub>2</sub>Cl, reflux. <sup>*g*</sup>A ca. 3% yield of a third lactam, **20c**, was also observed (see Scheme 1 and the SI).

Similarly, intermediates **B** and **D** can be disfavored by the appropriate placement of geminal dimethyl groups on C3, where they would incur a *syn*-pentane interaction upon the formation of a cis-fused azidohydrin intermediate (Figure 1c).

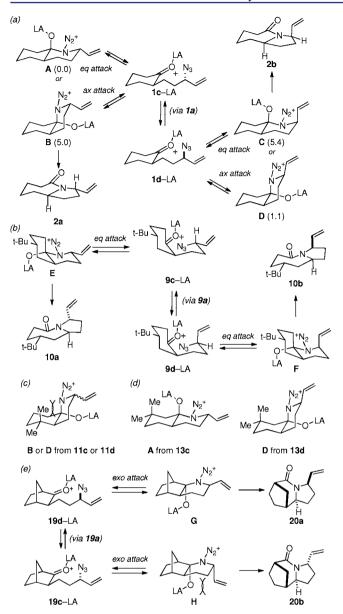


Figure 1. Pathways for 1,3-allylic rearrangement/Schmidt reactions of (a) 1c and 1d (or substituted cyclohexanones bearing an equatorial side chain, e.g., 7a) and (b) 9c and 9d. In (a), the numbers in parentheses indicate calculated energies of the transition-state structures for the paths from the indicated intermediates to the corresponding LA-complexed lactam products (CPCM(DCM)-B3LYP/6-31G(d,p)-[SDD for Sn], relative to the lowest-energy transition-state structure). (c) Disfavored intermediates from isomers of 11. (d, e,) Proposed intermediates from isomers of (d) 13 and (e) 19.

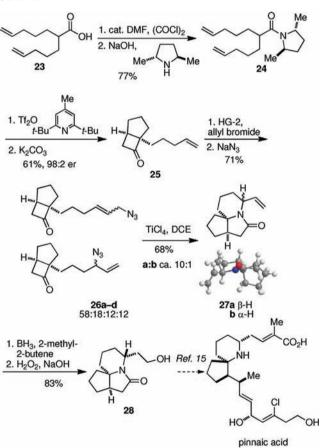
Thus, azides formed upon rearrangement of **11a** afford **12a** and **12b** in a >20:1 ratio (Table 1, entry 6). Placement of the geminal dialkyl group elsewhere in the molecule also enhances the ratio, if less impressively, as seen in the results for compound **13** (entry 7). Here the reason for the enhanced selectivity is not obvious. In this case, the axial C5 methyl group encounters a 1,3-diaxial interaction with an O-metal bond following equatorial azide attack (i.e., leading to A or C) or an N(alkyl)(N<sub>2</sub><sup>+</sup>) group for the alternative axial attack (Figure 1d). The reaction of **17**, whose C5 methyl group is forced into an axial position by the existence of the bulky C2 side chain, further supports the role that distal substituents can have on the reaction selectivity (cf. entry 9 vs entry 8). Moreover, we note the very low

populations of the internal allylic azide isomers 17c and 17d (<2%), which ultimately lead to the reaction products; this provides an impressive example of the ability of the azide equilibration step to occur in the context of an intramolecular Schmidt reaction.

Having discerned the apparent need for a high degree of diastereofacial selectivity to obtain high product ratios in the presumably chairlike examples shown so far, we examined other ring systems capable of exerting a similar bias. The six-membered ring within the norcamphor bicyclic system is constrained into a boat conformation; nucleophilic additions in such systems are well known to occur via exo attack.<sup>12</sup> For **19**, we propose that reaction through boatlike intermediate **G**, bearing a pseudoequatorial vinyl group, was favored to give lactams **20a** and **20b** in a >20:1 ratio (Figure (1e).

We wished to demonstrate the utility of this scheme for stereocontrol in the context of a synthetic approach to pinnaic acid, which was isolated by Uemura and co-workers in 1996 (Scheme 2).<sup>13,14</sup> Specifically, we targeted an asymmetric route





to lactam 28, which was an advanced intermediate in the formal synthesis of  $(\pm)$ -pinnaic acid reported by Kibayashi and coworkers in 2004.<sup>15</sup> We proposed that a [3.2.0] bicyclic ring system ought to result in a highly diastereoselective Schmidt reaction controlled exclusively by the placement of the vinyl group in the product as a result of exclusive attack from the exo face.

Conversion of known acid  $23^{16}$  to the chiral amide 24 set up an asymmetric [2 + 2] cycloaddition using the protocol of Ghosez<sup>17</sup> that afforded 25 following basic hydrolysis of the intermediate iminium ions (a bridged isomer of 25 was also

# Journal of the American Chemical Society

obtained; see the SI for details). Following cross-metathesis,<sup>18</sup> NaN<sub>3</sub> displacement gave an interconverting mixture of allylic azides 26a-d in 71% yield. The best results for the isomerization/Schmidt reaction sequence were obtained using TiCl<sub>4</sub> treatment, which afforded a separable mixture of lactams **27a** and **27b** in a ca. 10:1 ratio and 68% yield. The preference for the former is presumed to result from the placement of the vinyl group in a pseudoequatorial orientation in **27a** (see the ball-and-stick model shown in the scheme). Finally, hydroboration/oxidation gave Kibayashi's pinnaic acid intermediate **28**<sup>15</sup> in 83% yield.

In conclusion, we have demonstrated that it is possible to combine allylic azide rearrangement and the intramolecular Schmidt reaction to afford substituted lactams stereoselectively. We are currently carrying out experimental and theoretical studies to explore further the scope and applications of this combined reaction sequence.

## ASSOCIATED CONTENT

#### **S** Supporting Information

Experimental procedures, characterization data, copies of  ${}^{1}$ H and  ${}^{13}$ C NMR spectra of all new compounds, and details of the DFT calculations. This material is available free of charge via the Internet at http://pubs.acs.org.

# AUTHOR INFORMATION

#### **Corresponding Author**

jaube@ku.edu

#### Notes

The authors declare no competing financial interest.

## ACKNOWLEDGMENTS

We thank Michal Szostak, Thomas C. Coombs, and Erik Fenster for helpful discussions. J.A. acknowledges the financial support of the National Institute of General Medical Sciences (GM-049093). D.J.T. and O.G. acknowledge support from the National Science Foundation (CHE030089, Pittsburgh Supercomputer Center).

# REFERENCES

(1) (a) Aubé, J.; Milligan, G. L. J. Am. Chem. Soc. 1991, 113, 8965.
(b) Milligan, G. L.; Mossman, C. J.; Aubé, J. J. Am. Chem. Soc. 1995, 117, 10449. For reviews, see: (c) Lang, S.; Murphy, J. A. Chem. Soc. Rev. 2006, 35, 146. (d) Grecian, S.; Aubé, J. Organic Azides: Syntheses and Applications; Bräse, S., Banert, K., Eds.; John Wiley and Sons: Chichester, U.K., 2009, pp 191–237.

(2) For a review, see: (a) Nyfeler, E.; Renaud, P. Chimia 2006, 60, 276. For some examples of total syntheses using the intramolecular Schmidt reaction, see: (b) Reddy, P. G.; Varghese, B.; Baskaran, S. Org. Lett. 2003, 5, 583. (c) Wrobleski, A.; Sahasrabudhe, K.; Aubé, J. J. Am. Chem. Soc. 2002, 124, 9974. (d) Zeng, Y.; Aubé, J. J. Am. Chem. Soc. 2005, 127, 15712. (e) Ghosh, P.; Judd, W. R.; Ribelin, T.; Aubé, J. Org. Lett. 2009, 11, 4140. (f) Meyer, A. M.; Katz, C. E.; Li, S.; Velde, D. V.; Aubé, J. Org. Lett. 2010, 12, 1244. (g) Chen, Z.-H.; Chen, Z.-M.; Zhang, Y.-Q.; Tu, Y.-Q.; Zhang, F.-M. J. Org. Chem. 2011, 76, 10173. (3) Gagneux, A.; Winstein, S.; Young, W. G. J. Am. Chem. Soc. 1960, 82, 5956.

(4) For recent examples of allylic azides in synthesis, see: (a) Klepper, F.; Jahn, E.-M.; Hickmann, V.; Craell, T. Angew. Chem, Int. Ed. 2007, 46, 2325. (b) Takasu, H.; Tsuji, Y.; Sajiki, H.; Hitota, K. Tetrahedron 2005, 61, 11027. (c) Chang, Y.-K.; Lo, H.-J.; Yan, T.-H. Org. Lett. 2009, 11, 4278. (d) Gagnon, D.; Lauzon, S.; Godbout, C.; Spino, C. Org. Lett. 2005, 7, 4769. (e) Lauson, S.; Tremblay, F.; Gagnnon, D.; Godbout, C.; Chabot, C.; Mercier-Shanks, C.; Perreault, S.; DeSève, H.; Spino, C. J. Org. Chem. **2008**, 73, 6239. (f) Cardillo, G.; Fabbroni, S.; Gentilucci, L.; Perciaccante, R.; Piccinelli, F.; Tolomelli, A. Org. Lett. **2005**, 7, 533. (g) Feldman, A. K.; Colasson, B.; Sharpless, K. B.; Fokin, V. V. J. Am. Chem. Soc. **2005**, 127, 13444. (h) Cakmak, M.; Mayer, P.; Trauner, D. Nat. Chem. **2011**, 3, 543.

(5) Craig, D.; Harvey, J. W.; O'Brien, A. G.; White, A. J. P. Org. Biomol. Chem. 2011, 9, 7057.

(6) Hewlett, N. D.; Aubé, J.; Radkiewicz-Poutsma, J. L. J. Org. Chem. 2004, 69, 3439.

(7) Casadei, M. A.; Galli, C.; Mandolini, L. J. Am. Chem. Soc. 1984, 106, 1051.

(8) Eliel, E. L.; Manoharan, M. J. Org. Chem. 1981, 46, 1959.
(b) Buchanan, G. W. Can. J. Chem. 1982, 60, 2908.

(9) Details of preparations and structure identifications can be found in the Supporting Information (SI).

(10) Szostak, M.; Yao, L.; Aubé, J. J. Org. Chem. 2010, 75, 1235.

(11) (a) All of the structures were calculated at the B3LYP/ 6-31G(d,p)[SDD for Sn] level in DCM (CPCM with UA0 radii); see the SI for details. (b) Gutierrez, O.; Aubé, J.; Tantillo, D. J. J. Org. Chem. **2012**, 77, 640.

(12) Ashby, E. C.; Laemmle, J. T. Chem. Rev. 1975, 75, 521.

(13) Chou, T.; Kuramoto, M.; Otani, Y.; Shikano, M.; Yazawa, K.; Uemura, D. *Tetrahedron Lett.* **1996**, *37*, 3871.

(14) For a review of synthetic work torward pinnacid acid, see: (a) Clive, D. L. J.; Yu, M.; Wang, J.; Yeh, C. S. C.; Kang, S. Chem. Rev. 2005, 105, 4483. Recent total syntheses: (b) Christie, H. S.; Heathcock, C. H. Pro. Natl. Acad, Sci. USA 2004, 101, 12079. (c) Xu, S.; Arimoto, H.; Uemura, D. Angew. Chem. Int. Ed. 2007, 46, 5746. (d) Wu, H.; Zhang, H.; Zhao, G. Tetrahedron 2007, 63, 6454. Recent synthetic approaches and formal syntheses: (e) Matsumura, Y.; Aoyagi, S.; Kibayashi, C. Org. Lett. 2004, 6, 965. (f) Arini, L. G.; Szeto, P.; Hughes, D. L.; Stockman, R. A. Tetrahedron Lett. 2004, 45, 8371. (g) Huxford, T.; Simpkins, N. S. Synlett 2004, 2295. (h) Clive, D. L. J.; Wang, J.; Yu, M. Tetrahedron Lett. 2005, 46, 2853. (i) Roulland, E.; Chiaroni, A.; Husson, H.-P. Tetrahedron Lett. 2005, 46, 4065. (j) Zhang, H.-L.; Zhao, G.; Ding, Y.; Wu, B. J. Org. Chem. 2005, 70, 4954. (k) Andrade, R. B. ; Martin, S. F. Org. Lett. 2005, 7, 5733. (1) Yang, S.-H.; Caprio, V. Synlett 2007, 1219. (m) Yang, S.-H.; Clark, G. R.; Caprio, V. Org. Biomol. Chem. 2009, 7, 2981. (n) Stevenson, B.; Lewis, W.; Dowden, J. Synlett 2010, 672. (o) Ferrari, F. D.; Ledgard, A. J.; Marquez, R. Tetrahedron 2011, 67, 4988.

(15) Matsumura, Y.; Aoyagi, S.; Kibayashi, C. Org. Lett. 2004, 6, 965.
(16) Snider, B. B.; Vo, N. H.; Foxman, B. M. J. Org. Chem. 1993, 58, 7228.

(17) (a) Houge, C.; Frisque-Hesbain, A. M.; Mockel, A.; Ghosez, L.; Declercq, J. P.; Germain, G.; Van Meerssche, M. *J. Am. Chem. Soc.* **1982**, *104*, 2920. (b) Depre, D.; Chen, L.-Y.; Ghosez, L. *Tetrahedron* **2003**, *59*, 6797.

(18) Bandini, M.; Cozzi, P. G.; Licciulli, S.; Umani-Ronchi, A. Synthesis 2004, 409.